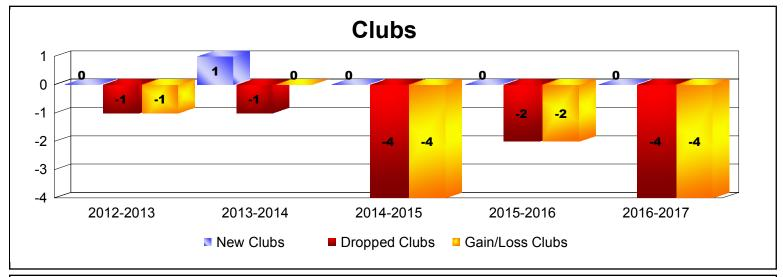
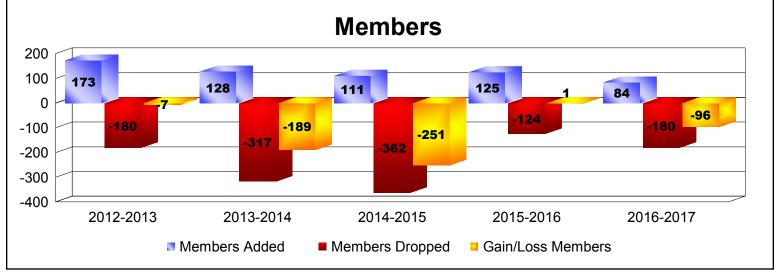
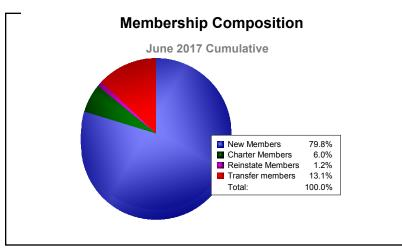
District 118 T

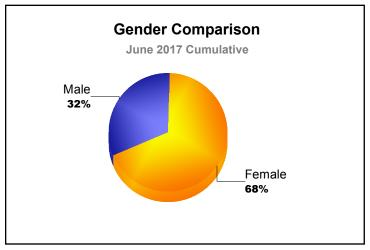
As of June 2017 Cumulative

Year	New Clubs	Dropped Clubs	Gain/ Loss Clubs	New Members	Charter Members	Reinstate Members	Transfer Members	Total Member Added	Total Members Dropped	Gain/ Loss Members
2012-2013	0	-1	-1	162	1	4	6	173	-180	-7
2013-2014	1	-1	0	95	21	2	10	128	-317	-189
2014-2015	0	-4	-4	69	14	9	19	111	-362	-251
2015-2016	0	-2	-2	111	6	3	5	125	-124	1
2016-2017	0	-4	-4	67	5	1	11	84	-180	-96
Average	0	-2	-2	101	9	4	10	124	-233	-108









MBR0065 Page 1 of 1 7/21/2017 12:49:50PM